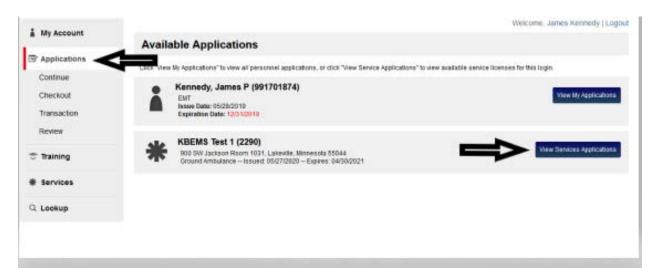
Service Station Locations Update

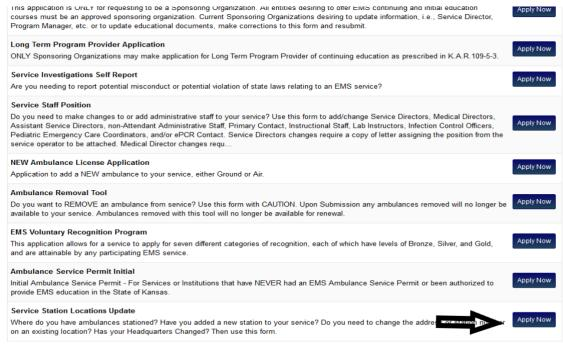
Where do you have ambulances stationed? Have you added a new station to your service? Do you need to change the address or station number on an existing location? Has your Headquarters Changed? Then use this form.

NOTE: To remove station locations, please contact the Board of EMS offices at (785) 296-7296. Email or posted letter confirmation will be required.

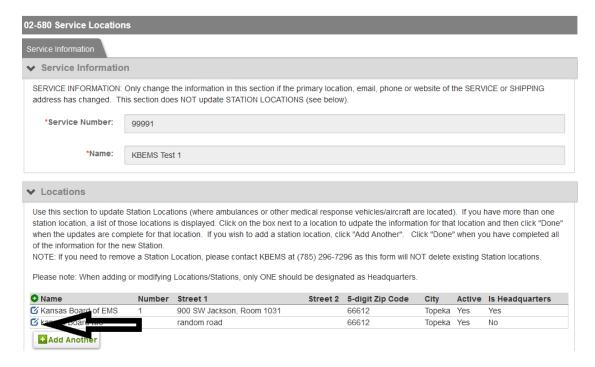
To Access the Form: Click on Applications in the Left Panel, then Click View Service Applications next the appropriate service (members of management staff for multiple services may have more than one service available).



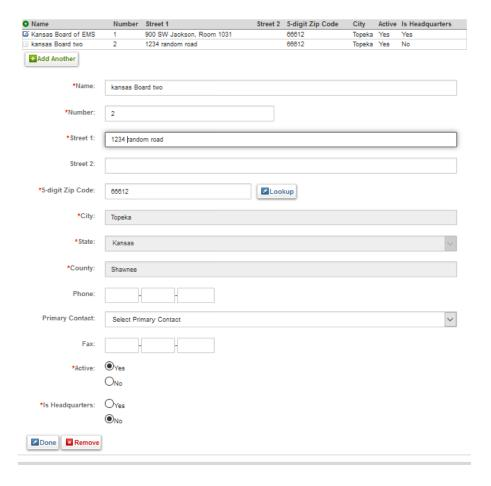
Select the Service Staff Position Application by Clicking on "Apply Now":



To change the address of an existing station location or remove an existing station, click on the blue square on the right side:



Update the address or other information about the location as needed. Click "Done", when complete.



To a NEW station location click "Add Another"



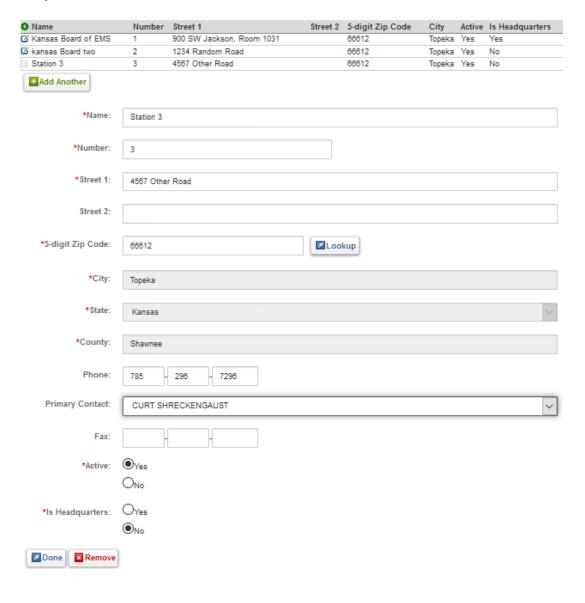
Use this section to update Station Locations (where ambulances or other medical response vehicles/aircraft are located). If you have more than one station location, a list of those locations is displayed. Click on the box next to a location to udpate the information for that location and then click "Done" when the updates are complete for that location. If you wish to add a station location, click "Add Another". Click "Done" when you have completed all of the information for the new Station.

NOTE: If you need to remove a Station Location, please contact KBEMS at (785) 296-7296 as this form will NOT delete existing Station locations.

Please note: When adding or modifying Locations/Stations, only ONE should be designated as Headquarters.

O Name	Number	Street 1	Street 2	5-digit Zip Code	City	Active	Is Headquarters
Kansas Board of EMS	1	900 SW Jackson, Room 1031		66612	Topeka	Yes	Yes
🗹 kansas Board two	2	1234 Random Road		66612	Topeka	Yes	No
★ Add Another	(

Complete the address information as needed and click "Done"



Enter your initials, user password, and then click "Submit".

